SIGN 1 MOCKUP BY DAY

MEASUREMENTS

11/16'

S

Т Ň

- 10 3/4"


ы

3' - 5 11/16'



1 V1

MOCKUP BY NIGHT




2 P1

2' - 7 5/8"

5/16"

1 V2



Client: UNITED FRANCHISE GROUP	CLIENT SIGNATURE:
Address: 500 NAVARRO STREET,	x
Sales: BRANDON EWING Designer: TSP	PROPOSAL DRAW



17' - 3 1/8"

12' - 11 1/16"

THE FUTURE OF WORKSPACE

10' - 9 5/16"

SAL DRAWING



This sign is intended to be installed in accordance with the requirements of Article 600 of the National Electrical Code and/or other applicable local codes. This includes proper grounding and bonding of the sign.

BUILDING WALL

HALO LIT

CHANNEL LETTER

-RACEWAY

SIDE VIEW

ଡ଼

grounding the bornways in the exclusive property of Signarama until approved and accepted through purchase by client named directly on drawing and may not be duplicated by other parties or design fee will apply. Up to TWO revisions with your purchase. Additional revisions cost \$45 each. Your order will be processed upon receipt of this artwork approval.



TYPE 1

QUANTITY: 1 17' - 3 1/8" W X 3'-10 3/4" H X 5" D

APPROX. 67.24 SQ FT

CHANNEL

LETTERS

MANUFACTURE AND INSTALL BACKLIT CHANNEL LETTERS

2 - MOUNTED ON RACEWAY





R1 / 0-0-00 / BC: DESCRIPTION

SIGN 2 MOCKUP BY DAY



MOCKUP BY NIGHT

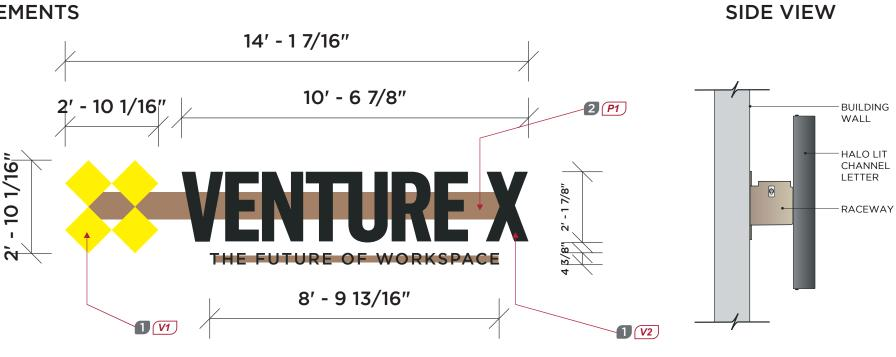


MEASUREMENTS

1

- 2 1/4"

Ň.



	CLIENT SIGNATURE:
Address: 500 NAVARRO STREET,	x
Location: SAN ANTONIO, TX, USA Sales: BRANDON EWING Designer: TSP	
	FINAL DRAWING



This sign is intended to be installed in accordance with the requirements of Article 600 of the National Electrical Code and/or other applicable local codes. This includes proper grounding and bonding of the sign.

grounding the bornways in the exclusive property of Signarama until approved and accepted through purchase by client named directly on drawing and may not be duplicated by other parties or design fee will apply. Up to TWO revisions with your purchase. Additional revisions cost \$45 each. Your order will be processed upon receipt of this artwork approval.



TYPE 1

QUANTITY: 1 14' - 1 7/16" W X 3'-2 1/4" H X 5" D

APPROX. 45 SQ FT

CHANNEL

LETTERS

MANUFACTURE AND INSTALL BACKLIT CHANNEL LETTERS

2 - MOUNTED ON RACEWAY







R1 / 0-0-00 / BC: DESCRIPTION